Part #	Prepared By
Project	Notes
Туре	
Date	

6"x 6" Square, F-Class Commercial

Open, LED Downlight, 750-4000 Lumens







Description

F-Class Commercial downlights are designed to provide premium features at a commercial value. The Open square reflector provides a medium distribution and sharp light cutoff. Standard 0-10V 10% dimming driver; optional drivers available.

Features & Construction

ELECTRICAL SYSTEM

- 750 4000 lumens
- 2700K 5000K CCT
- 80 CRI with 3 SDCM color consistency (+90 CRI optional)
- Standard 0-10V 10% dimming driver; optional drivers available
- Minimum 50,000 hour lifetime at L70
- -20°C to 30°C Ambient Operating Temperature Range

- Reflectors available in Alzak® and painted finishes
- Distribution is free of streaks, striations and hotspots
- Medium distribution
- 45° Cutoff

FRAME & MOUNTING

- Adjustable mounting ears and junction box included
- Mounting ears accept standard hanger bars 14" 24" (included)
- Knock outs for through wiring
- US cold-rolled steel housing

Listings

- ETL certified to UL 1598 and UL8750 requirements
- Tested according to LM-79 and LM-80 standards
- Suitable for damp locations; Wet location under covered ceiling
- Buy American Act

Warranty & Notes

- 5-year limited warranty on LED module and driver
- www.vantageltg.com/product-warranty
- Photometric tests performed by an accredited NVLP facility and in accordance to IESNA LM-79-2008 testing procedures
- Insulation cannot be in direct contact with luminaire

Lumens

Nominal Lumens	Delivered Lumens	Wattage	Lumens Per Watt	
750	646	9.4	68.72	
1100	947	15.4	61.49	
1500	1292	21.6	59.81	
2000	1722	27.2	63.31	
3000 2583 36.79 70.21				
4000	3444	45.6	75.53	
All measured at 3500K with a standard medium distribution *Actual Wattage/Lumens may vary.				

Ordering Information

EXAMPLE: V66OFCSQ1-0735K-FCSQ66-SGC-HCR Reflector **Series** Voltage Lumens Kelvin (CCT) Reflector Options*

	9				FINISN	
V660FCSQ	U - 120V-277V* *Universal Voltage only available with ZDM-1% Driver. 1 - 120V** 2 - 277V** **Must specify voltage when standard SDM 10% is selected. TDM (triac) is 120V only.	07 - 750 11 - 1100 15 - 1500 20 - 2000 30 - 3000 40 - 4000	27K - 2700K 30K - 3000K 35K - 3500K 40K - 4000K 50K - 5000K	FCSQ66 Medium Beam Open Reflector	SCL Specular Clear SGC Soft Glow Clear WHT White Matte *All trims supplied standard with white painted flange.	SDM ZDM TDM HCR PF REM CP

*Options Notes

SDM - 0-10V 10% dimming driver (standard, Must Specify Voltage as 120V or 277V)

ZDM - 0-10V 1% dimming driver (Universal Voltage).

TDM - Triac (Foward Phase, 120V only) dimming driver.

HCR - High CRI, 90+ minimum. Not available in 5000 Kelvin.

PF - Polished Flange

REM - Emergency battery back-up. Remote test button & indicator light.

CP - Chicago Plenum. Up to 4000 lumens.

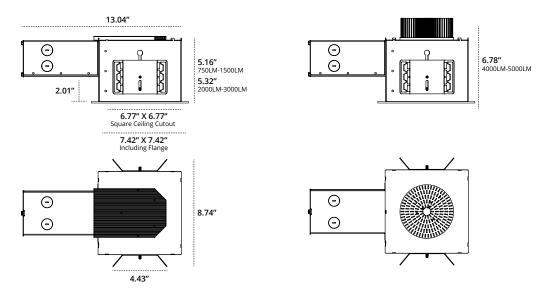
6"x 6" Square, F-Class Commercial

Open, LED Downlight, 750-4000 Lumens


F-CLASS

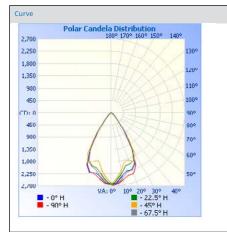
Dimensional Data

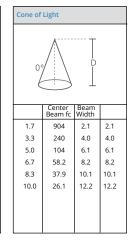
New Construction



MEDIUM - MD 2035K







Candela Table			
Degrees Vertical	Candela		
0.0	2612		
1.0	2589		
3.0	2607		
5.0	2556		
7.0	2470		
9.0	2398		
10.0	2360		
15.0	2206		
20.0	2230		
25.0	2077		
30.5	1509		
35.5	842		
40.5	369		
45.0	173		
50.0	118		
55.5	101		
60.5	85		
65.5	41		
70.0	14		
75.0	10		
80.0	9		
85.0	8		
90.0	6		
100.0	6		

Zonal Lumen Summary			
Zone	Lumens	% Luminaire	
0-30	1719.7	66.9	
0-40	2295.3	89.3	
0-60	2480.0	96.4	
60-90	46.3	1.8	
70-100	26.4	1	
90-120	19.6	0.8	
0-90	2626.3	98.2	
90-180	45.3	1.8	
0-180	2571.6	100	

MULTIPLIER

CRI	Multiplier	Kelvin	Multiplier	Reflector Finish	Multiplier
80	1	2700K	0.939	SCL	1
90	0.81	3000K	0.975	SGC	0.95
		3500K	1	WHT	0.87
		4000K	1.035		
		5000K	1.098		