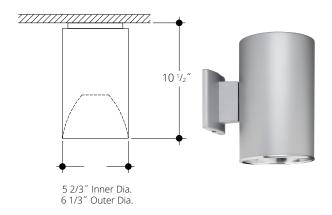
# DIMENSIONS



## **FEATURES**

#### Fortimo LED DLM Flex Systems

New Fortimo LED Downlight Module (DLM) Flex systems now provide the latest advances, including high quality LED options to satisfy both functional and performance requirements along with excellent energy efficiency and color consistency. For practical and general lighting applications, the Fortimo LED DLM Flex Module is an excellent solution.

Its direct white mid-power LED technology combines high light quality and energy efficiency levels over 100 Lm/W, offering superior price/performance along with low maintenance costs and a long lifetime of 50,000 hours. Four lumen packages are available: 1100, 1500, 2000 and 3000.

#### **Features and Benefits**

- High energy efficiency system up to 107 lm/W.
- Wide range of lumen packages from 1100-3000 lumens.
- High quality of light with CRI 80 and 3 SDCM color consistency.
- Philips Xitanium driver features internal thermal protection and 0-10V dimming to 1% of lumen output. Input volts 120-277V.

- Minimum 50,000 hours of life at L<sub>70</sub> standard. Smart systems with Philips Advance Xitanium drivers.
- 5 year warranty on LED module and driver.

Housing is .064" thick spun aluminum cylinder. Polyester powdercoat exterior finish with factory standard colors White (WHT), Black (BLK), Bronze (BZ),

VC Mounting - Ceiling mount over recessed octagonal or 4" square junction box (by others).

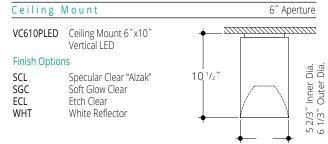
VP Mounting - Pendant mount with 3/8" IP x 12" long rigid stem and swivel canopy for mounting on sloped ceilings up to 45°. Custom length stems available.

VW Mounting - Wall mount bracket constructed of cast aluminum and designed for mounting over recessed junction box. (by others).

CCK Cord and Cable Mounting kits available, standard length 72", other lengths available. Provided with 5 conductor cord to support 0-10V dimming.

## CYLINDER STYLES

# **OPEN**



Type:

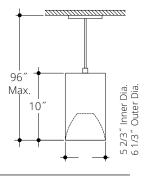
## Pendant Mount

6" Aperture

VP610PLED Pendant Mount 6"x10" Vertical LED

# **Finish Options**

SCL Specular Clear "Alzak" SGC Soft Glow Clear **ECL** Etch Clear WHT White Reflector



Wall Mount

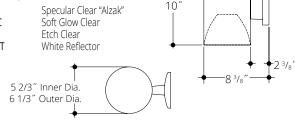
6" Aperture

6"x 10" LED CYLINDER OPEN

VW610PLED Wall Mount 6"x10" Vertical LED

## **Finish Options**

SCL SGC Soft Glow Clear ECL **Ftch Clear** WHT White Reflector





Manufactured and Listed to UL 1598, ETL and CSA standards. Suitable for Damp Locations. Interior use only.

## **ORDERING INFORMATION**

## EXAMPLE: VC610PLED-2030K-CS-WHT-REM

Wattage LED	Mounting	Series	Lumens	Kelvin	Color	Finish	Options
See Chart Below	VC VP	610PLED	<b>-11</b> = 1100 <b>-15</b> = 1500	<b>27K</b> = 2700K <b>30K</b> = 3000K	WHT BLK	SCL SGC ECL WHT	CCK-(XX") P-(XX")
	VW		<b>-20</b> = 2000 <b>-30</b> = 3000	<b>35K</b> = 3500K <b>40K</b> = 4000K	BZ CC		REM TDM
					CS		7DM

<u>Lumens</u>	Wattage*				
1100-40K	13.8				
1100-27K	14.7				
1500-40K	18.8				
1500-27K	20.1				
2000-40K	25.2				
2000-27K	26.4				
3000-40K	35.8				
3000-27K	37.1				
*Actual Wattage/Lumens may vary.					

Vantage reserves the right to change components, finishes or design details in any manner which does not alter the installed appearance or reduce performance and intended function.

· ·
CCK-(XX") - Cord and Cable Mounting Kit
P-(XX") - Additional Stem Length

(Specify Length)

Options

**REM - Remote Emergency Battery Backup** 

#### REM not available with the CCK (cord & cable kits)

TDM - Triac/phase dimming to 20% ZDM - 1% dimming up to 12000 lumens

5000K option

s See Options pages for other options and finishes.