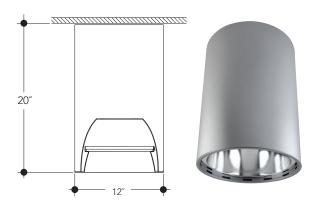
## **DIMENSIONS**



### **FEATURES**

### **High Performance LED Array**

A high output module featuring a wide variety of lumen and color packages. Standard solid state driver, provides stable and efficient performance and a variety of dimming control options.

### **Benefits**

- Highly energy efficient solution: up to 130 lumens per watt.
- Wide range of color temperatures 2700 4000K.
- Module features high quality accurate color production and uniform consistent white light.
- Color consistency within a 3 step MacAdam ellipse.
- Minimum 80 CRI standard. Optional 90 CRI available.
- 0-10V Dimmable driver to 10% light output standard.
- Optional dimming drivers include 0-10V to 1%, DMX and DALI.
- Wide variety of lensing options.

### Cylinder

Housing is .064" thick spun aluminum cylinder. Polyester powdercoat exterior finish with factory standard colors White (WHT), Black (BLK), Bronze (BZ), Silver (CS).

VC Mounting - Ceiling mount over recessed octagonal or  $4^{\prime\prime}$  square junction box (by others).

VP Mounting - Pendant mount with 3/8" IP x 12" long rigid stem and swivel canopy for mounting on sloped ceilings up to 45°. Custom length stems available.

VW Mounting - Wall mount bracket constructed of cast aluminum and designed for mounting over recessed junction box. (by others).

CCK Cord and Cable Mounting kits available, standard length  $72^{\prime\prime}$ , other lengths available. Provided with 5 conductor cord to support 0-10V dimming.

## **CYLINDER STYLES**

### **LENSED**

#### Ceiling Mount 10" Aperture VC1220BLED Ceiling Mount 12"x20" Vertical LED **Distribution Options** MD Medium 20° WE Wide **Finish Options** SCL Specular Clear "Alzak" SGC . Soft Glow Clear WHT White Reflector

Type:

### Pendant Mount

10" Aperture

VP1220BLED Pendant Mount 12"x20"

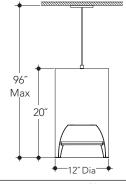
Vertical LED

### **Distribution Options**

MD Medium WE Wide

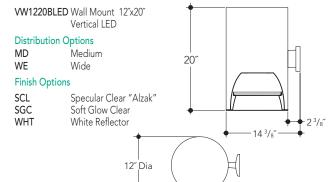
## Finish Options

SCL Specular Clear "Alzak"
SGC Soft Glow Clear
ECL Etch Clear
WHT White Reflector



### Wall Mount

10" Aperture





Manufactured and Listed to UL 1598, ETL and CSA standards. Interior use only.

# **ORDERING INFORMATION**

# EXAMPLE: VC1220BLED-4030K-1211FR-WHT-SGC-DMX

Wattage LED	Mounting	Series	Lumens	Kelvin	Distribution	Reflector	Len	s (	Color	Finish	Options
See Chart Below	VC VP VW	1220BLED	-40 = 4000 -50 = 5000 -60 = 6000 -80 = 8000 -100 = 10000 -120 = 12000	27K = 2700K 30K = 3000K 35K = 3500K 40K = 4000K	MD WE	121(X)	1 1P 1FR 4 4P 2D		WHT BLK BZ CC CS	SCL SGC WHT	CCK-(XX") DDM DMX HCR P-(XX") REM
			-150 = 15000				4D 6D				ZDM
	Wattage 43W 58W 71W 86W 106W 126W 159W 4dtage/Lumens may vary.	Refle 121( Pain	ector X) Alzak or ted Splay	Lens 1 Clear Glass 1P Clear Polycarbonate 1FR Frosted 4 Prismatic Glass 4P Prismatic Acrylic				Options CCK-(XX") - Cord and Cable Mounting Kit DDM - Dali Dimming DMX - DMX dimming to < 1% with RDM Up to 10,000 lumens only HCR - High Color Rendering - 90 CRI Min.		P-(XX") - Additional Stem Length (Specify Length) REM - Remote Emergency Battery Backup REM not available with the CCK (cord & cable kits) ZDM - 0-10V Dimming to 1%	
	ves the right to chang alter the installed app					▲ See Options pages for other options and finishes.					